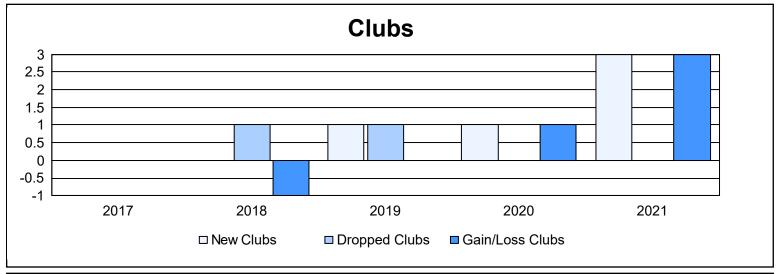
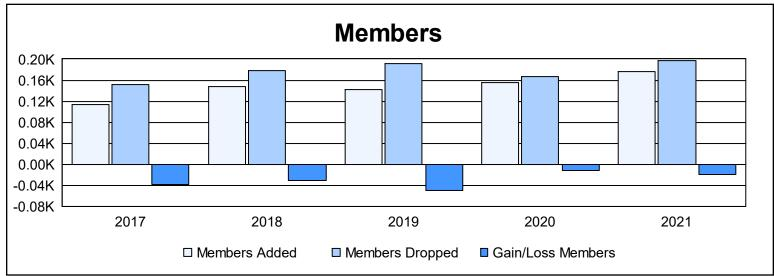
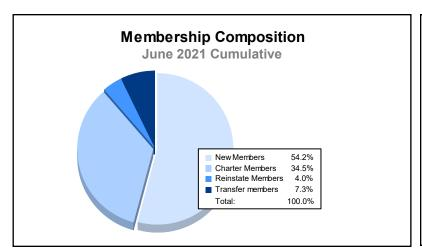
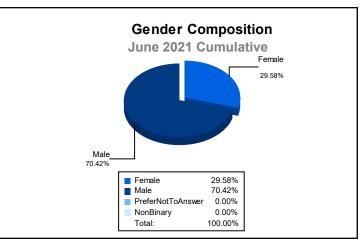
District 13 OH2 As of June 2021 Cumulative

Year	New Clubs	Dropped Clubs	Gain/ Loss Clubs	New Members	Charter Members	Reinstate Members	Transfer Members	Total Member Added	Total Members Dropped	Gain/ Loss Members
2016-2017	0	0	0	105	0	5	3	113	152	-39
2017-2018	0	1	-1	139	1	4	4	148	179	-31
2018-2019	1	1	0	101	33	4	4	142	191	-49
2019-2020	1	0	1	111	31	7	7	156	167	-11
2020-2021	3	0	3	96	61	7	13	177	197	-20
Average	1	0	1	110	25	5	6	147	177	-30









MBR0065 Page 2 of 2 11/15/2021 2:33:19AM